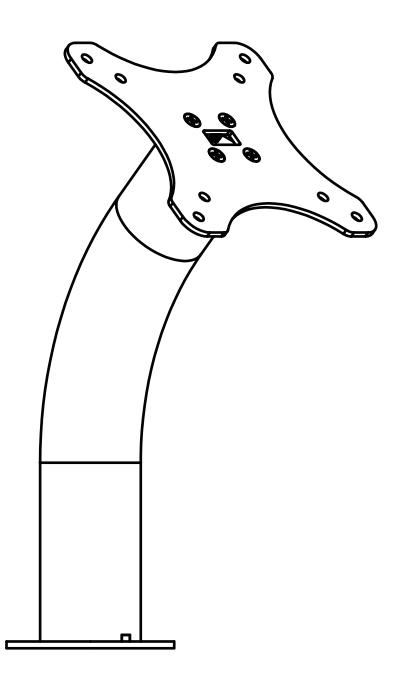
INSTALLATION GUIDE Fixed Surface VidaMount

VB_VESA_MNT_FXS

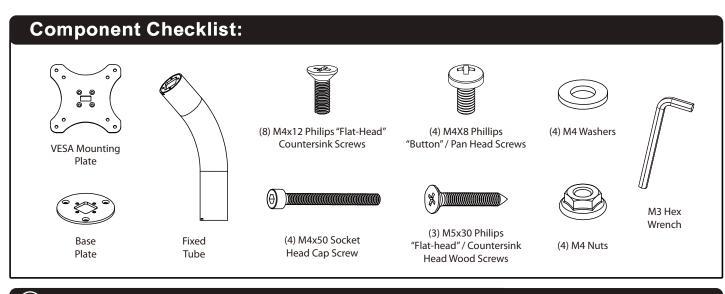
Ideal for VidaMount VESA Tablet Enclosures VESA 100x100 & 75x75 compatible



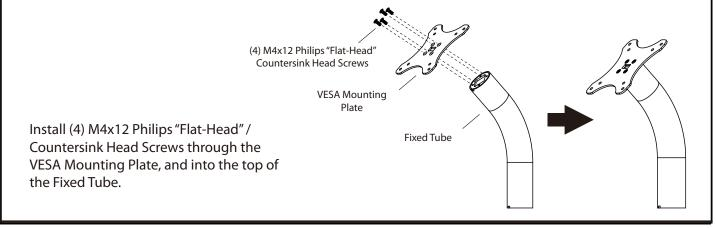
Installation Instructions Fixed Surface Mount : VESA Compatible

Important Note:

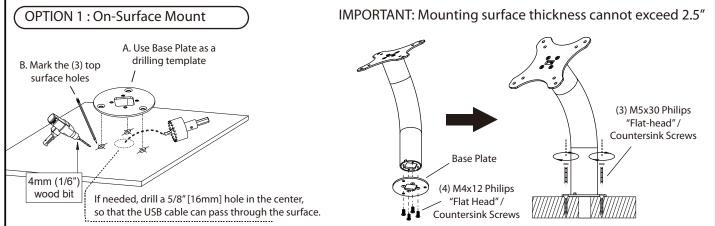
- If charging is desired, please prepare the extension cable and/or charging solution for the VESA tablet first. Installing the charging solution / extension cable will be easier to do now than it will be to do later.
- VESA : 75 x 75 (3" x 3") and 100 x 100 (4" x 4") compatible.

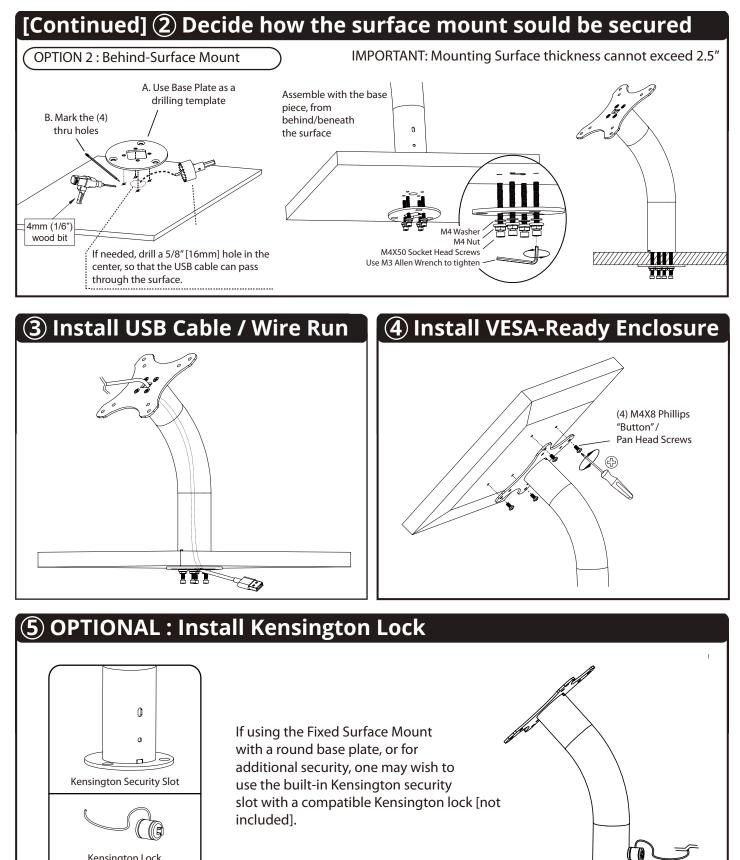


(1) Assemble the Fixed Tube & VESA Mounting Plate



② Decide how the surface mount sould be secured





Kensington Lock [Not included]